# Clock OSC

# SG7050CAN

Product name SG7050CAN 22 Product Number / Ordering code

27.120000 MHz TJGA X1G0044810104xx

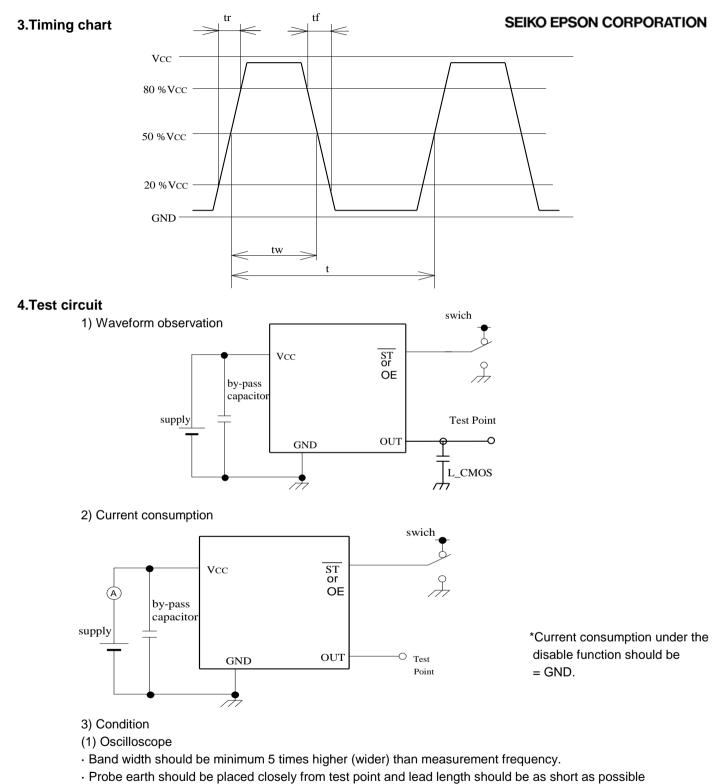
Please refer to the 8.Packing information about xx (last 2 digits)

Output waveform CMOS

Pb free / Complies with EU RoHS directive Reference weight Tvp. 147 mg

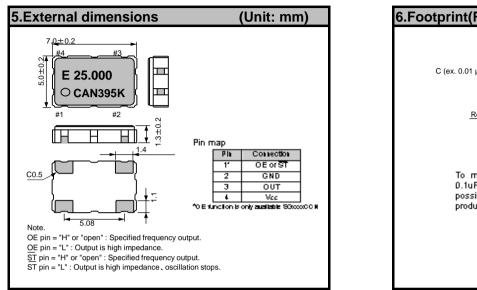
Kelelence weight Typ. 147 mg						
1.Absolute maximum ratings						
Parameter	Symbol	Min.	Тур.	Max.	Unit	Conditions / Remarks
Maximum supply voltage	Vcc-GND	-0.3	-	4	V	-
Storage temperature	T_stg	-40	-	+125	°C	Storage as single product
Input voltage	Vin	-0.3	-	Vcc+0.3	V	ST terminal

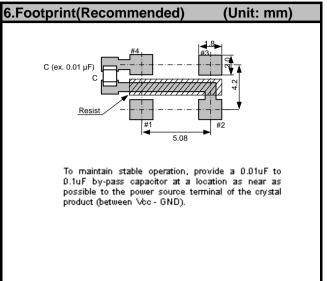
2.Specifications(charact	teristics)					
Parameter	Symbol	Min.	Тур.	Max.	Unit	Conditions / Remarks
Output frequency	fO		27.1200		MHz	
Supply voltage	Vcc	1.6	-	3.63	V	-
Operating temperature	T_use	-40	-	+85	٥C	-
Frequency tolerance	f_tol	-50	-	50	x10 <sup>-6</sup>	T_use
Current consumption	lcc	-	-	3	mA	No load condition
Stand-by current	I_std	-	-	2.7	μA	ST = GND
Disable current	I_dis	-	-	-	mA	-
Symmetry	SYM	45	-	55	%	50% Vcc Level L_CMOS=<15pF
Output voltage	V <sub>OH</sub>	Vcc-0.4	-	-		-
	V <sub>OL</sub>	-	-	0.4		-
Output load condition	L_CMOS	-	-	15	pF	CMOS Load
Input voltage	V <sub>IH</sub>	0.8Vcc	-	-		ST terminal
	V <sub>IL</sub>	-	-	0.2Vcc		ST terminal
Rise time	t <sub>r</sub>	-	-	4	ns	Vcc1.6V : 0.2Vcc to 0.8Vcc Level, L_CMOS=15pF
Fall time	tf	-	-	4	ns	Vcc1.6V : 0.2Vcc to 0.8Vcc Level, L_CMOS=15pF
Start-up time	t str	-	-	3	ms	t = 0 at 0.9Vcc
Jitter	t <sub>DJ</sub>	-	0	-	ps	Deterministic Jitter Vcc=3.3V
	t <sub>RJ</sub>	-	2.4	-	ps	Random Jitter Vcc=3.3V
	t <sub>RMS</sub>	-	2.3	-	ps	δ(RMS of total distribution) Vcc=3.3V
	t <sub>p-p</sub>	-	20	-	ps	Peak to Peak Vcc=3.3V
	t <sub>acc</sub>	-	2.5	-	ps	Accumulated Jitter(δ) n=2 to 50000 cycles, Vcc=3.3V
Phase jitter	t <sub>PJ</sub>	-	0.37	-	ps	Off set Frequency: 12kHz to 20MHz, Vcc=3.3V
Phase noise	L(f)	-	-	-	dBc/Hz	-
		-	-95	-	dBc/Hz	Off set 10Hz Vcc=3.3V
		-	-124	-	dBc/Hz	Off set 100Hz Vcc=3.3V
		-	-145	-	dBc/Hz	Off set 1kHz Vcc=3.3V
		-	-155	-	dBc/Hz	Off set 10kHz Vcc=3.3V
		-	-158	-	dBc/Hz	Off set 100kHz Vcc=3.3V
		-	-159	-	dBc/Hz	Off set 1MHz Vcc=3.3V
Frequency aging	f_age	-3	-	3	x10 <sup>-6</sup>	@+25°C first year
		-	-	-		-



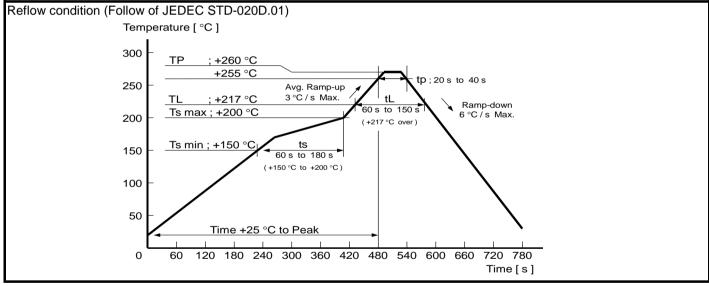
- \* Recommendable to use miniature socket. (Don't use earth lead.)
- (2) L\_CMOS also includes probe capacitance.
- (3) By-pass capacitor (0.01 µF to 0.1 µF) is placed closely between VCC and GND.
- (4) Use the current meter whose internal impedance value is small.
- (5) Power supply
- $\cdot$  Start up time (0 %VCC to 90 %VCC) of power source should be more than 150  $\mu s.$
- $\cdot$  Impedance of power supply should be as lowest as possible.

## SEIKO EPSON CORPORATION





## 7.Reflow profile



# 8.Packing information

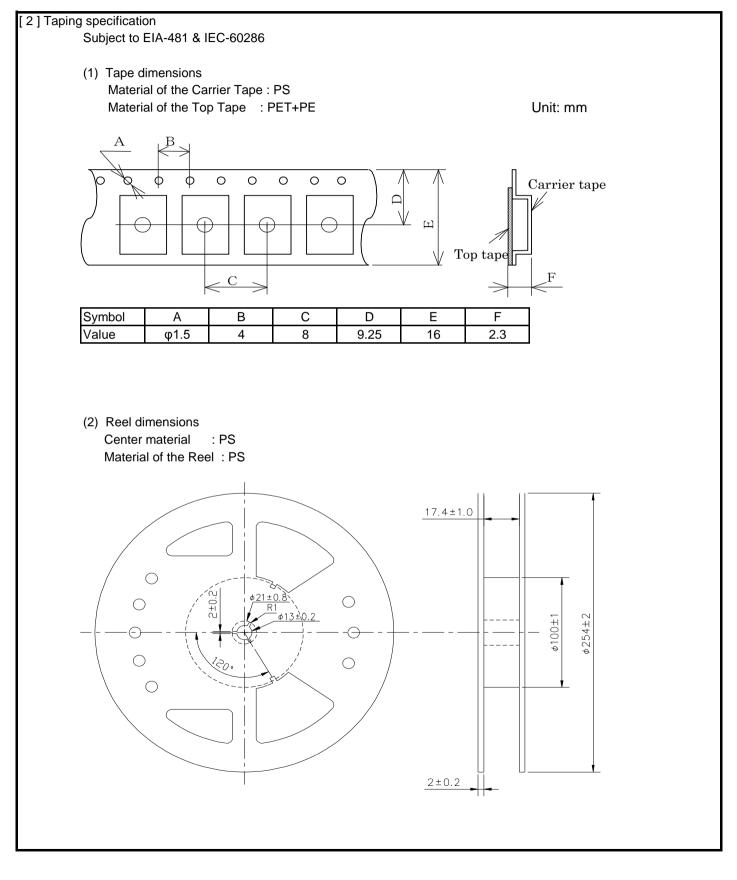
[1] Product number last 2 digits code(xx) description

The recommended code is "00"

X1G0044810104xx	
-----------------	--

Code	Condition	Code	Condition			
01	Any Q'ty vinyl bag(Tape cut)	13	500pcs / Reel			
11	Any Q'ty / Reel	00	1000pcs / Reel			
12	250pcs / Reel					

# SEIKO EPSON CORPORATION



### SEIKO EPSON CORPORATION

#### 9.Notice

- · This material is subject to change without notice.
- Any part of this material may not be reproduced or duplicated in any form or any means without the written permission of Seiko Epson.
- The information about applied data, circuitry, software, usage, etc. written in this material is intended for reference only.

Seiko Epson does not assume any liability for the occurrence of customer damage or infringing on any patent or copyright of a third party.

- This material does not authorize the licensing for any patent or intellectual copyrights.
- When exporting the products or technology described in this material, you should comply with the applicable export control laws and regulations and follow the procedures required by such laws and regulations.
- You are requested not to use the products (and any technical information furnished, if any) for the development and/or manufacture of weapon of mass destruction or for other military purposes. You are also requested that you

would not make the products available to any third party who may use the products for such prohibited purposes.

- These products are intended for general use in electronic equipment. When using them in specific applications that require
- extremely high reliability, such as the applications stated below, you must obtain permission from Seiko Epson in advance.
- / Space equipment (artificial satellites, rockets, etc.)
- / Transportation vehicles and related (automobiles, aircraft, trains, vessels, etc.)
- / Medical instruments to sustain life
- / Submarine transmitters
- / Power stations and related
- / Fire work equipment and security equipment
- / Traffic control equipment
- / And others requiring equivalent reliability.

#### 10.Contact us

http://www5.epsondevice.com/en/contact/